



T

Punch.ev

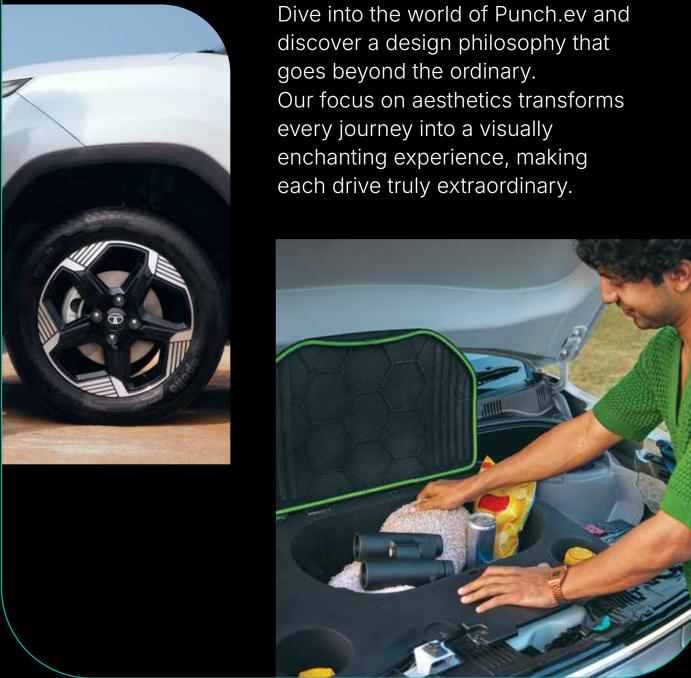
introducing **Punch.ev**





beyond — design







— exterior



smart — digital DRLs

Be it day or night, stand out as you go beyond.



auto LED — projector headlamps

Go beyond with hassle-free auto headlamps for crystal clear visibility even at night.



sequential front — side indicators

Add a touch of class to every turn you make.

frunk¹ —

Level up your storage game with the Frunk – a front storage designed for all your essentials.





electric ORVM with — auto fold

Add style and function with mirrors that automatically fold.

front LED fog lamps with — cornering function

Navigate with confidence using advanced Front LED Fog Lamps with cornering function.





electric front - charging lid

Power up in style.

shark — fin antenna

Amp up style and functionality with the smart Shark Fin Antenna.





R16 diamond - cut alloys

Roll in style beyond everyday with R16 Alloy Wheels.

— interior



digital — dashboard

Premium experience with multi layered dashboard and phygital touch-points.



smart digital — steering wheel

Elevate the in-cabin experience with Digital Steering Wheel with illuminated logo at the centre.



jeweled control knob

Add a touch of finesse to every shift with the stylish Jeweled Control Knob.

phygital control panel

Physical and digital controls integrated for an ergonomic and aesthetic appeal.





steering —

For a focused driving experience.



mood — lights

Go beyond just playing music. Set your mood and sync seamlessly with the rhythm of your favourite track.

illuminated cooled — glove box

Keep things cool while you're on the go.





auto —

dimming IRVM

Say no to distracting flashes.

beyond — safety





Introducing Punch.ev, your reliable companion ensuring safety as you venture beyond everyday. Because with Punch.ev, safety is your constant travel mate on the road less ordinary.





360° surround view — camera system

Park easy with eyes all around. The 360° Surround View Camera System gives you a perspective beyond everyday.

blind spot — view monitor

Boost up your visibility and go beyond.






EPB with — auto hold

Simply enhance safety and convenience on your busy city drives.



SOS calling — function^{###}

A feature we hope you'd never have to use.



Stay protected with the safety cocoon of 6 Airbags as standard.





hill — descent control

Navigate downhill confidently with Hill Descent Control.

hill — hold control

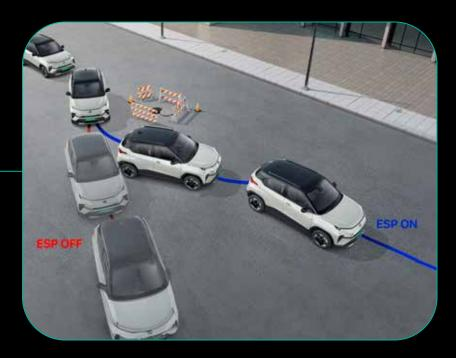
Conquer uphill terrains effortlessly with Hill Hold Control.





all 4 disc — brakes

Enhance braking efficiency for more control.



ESP —

Drive confidently with Electronic Stability Program (ESP) that comes standard in Punch.ev.



ISOFIX —

Secure ISOFIX anchorage for added child safety.



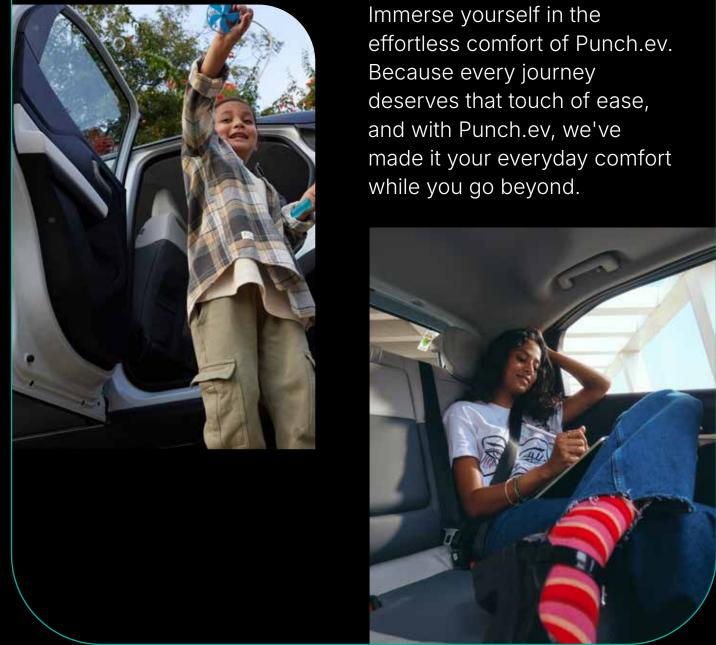
— BNCAP 5-star rating

- 31.46/32 in Adult Occupancy Protection*
- 45/49 in Child Occupancy Protection*



beyond — comfort









air purifier with — AQI display

Thanks to the Air Purifier you can now make sure you breathe clean and fresh air.



front ventilated — seats

Comfort takes centre stage with ultra bolstered Ventilated Front Seats.



USB type C fast charging port

Power up all your gadgets while on-the-go.

90° opening — doors

Walking in and out of your car has never felt easier with 90° Opening Doors.





voice assisted — electric sunroof

Invite the sun to your journeys by day, and the moon to your escapades at night.



cruise — control

Enjoy relaxed driving with Cruise Control for journeys that take you beyond.



rain sensing wipers

Eliminate the hassle of unpredictable showers with Rain Sensing Wipers.

rear wiper and — auto defogger

Nothing should come in between you and an unhindered driving experience.





4 speakers & — 2 tweeters

Immerse yourself in quality sound with a system featuring 4 Speakers and 2 Tweeters.



366 litre boot space

For all your belongings and beyond. We've got room for all of it!

beyond technology





Discover the groundbreaking tech





Arcade.ev — app suite~

Arcade.ev will definitely spice up the entertainment factor in your already great in-car experience.



26.03 cm digital — cockpit

The intuitive Digital Cockpit, with multi-dial view.




26.03 cm HD infotainment — by HARMAN

Enjoy an immersive experience with the 26.03 cm HD Infotainment System by HARMAN.

wireless Android Auto[™]& — Apple CarPlay[™]

Stay connected wirelessly with Android Auto[™] and Apple CarPlay[™].





multiple voice assistants ("Hey Tata", Alexa, Siri, Google Assistant)

Interact seamlessly with Multiple Voice Assistants.

W 1.

wireless — smartphone charger

Don't get tangled up in wires. Power up your devices with the Wireless Smartphone Charger.



beyond performance





Unleash the dynamic performance that resides within the heart of Punch.ev, where power and efficiency converge to transcend the ordinary driving experience.





paddle shifters for multi — mode regen

Enjoy single pedal like drive while adding range to your journey.



multi drive modes — eco, city & sport

Match your drive with your mood. Eco, City, or Sport, choose as you like.

acti.ev — architecture

Unparalleled efficiency powered by the cutting-edge acti.ev Architecture.





liquid cooled — IP67 battery pack

Long lasting battery, suited for Indian conditions.

power — electronics

Smart algorithms to control vehicle electronics.





motor — type

Enjoy the efficiency of a Permanent Magnet Synchronous Motor.

power —

Experience the thrill of 90 kW power, delivering a performance beyond everyday.

instant — torque

Feel the electrifying rush of 190 Nm of instant torque and accelerate beyond everyday.

beyond - power







• DC — fast charger

Charge quickly. SOC 10% - 80% in 56⁴ minutes.

• 7.2 kW AC⁺⁺ home — wall box charger

Charge conveniently at home. SOC 10%-100% in 3.6^A hours and 5^A hours for Long Range.

• AC home — wall box charger

Charge efficiently. SOC 10%-100% in 9.4^A hours and 13.5^A hours for Long Range.

• 15A portable — charger

Charge anywhere from a 15A socket. SOC 10%-100% in

9.4^A hours and 13.5^A hours for Long Range.

Punch.ev - technical specifications and features

	Punch.ev LR
electric drivetrain	
Motor (Type)	Permanent Magnet Synchronous Motor
Electric Motor Power (kW)	90
Electric Motor Torque (Nm)	190
Multi Drive Modes	Eco, City & Sport Mode
Battery Pack (kWh)	35
Thermal Management System	Liquid Cooled System
Ingress Protection for Motor & Battery Pack	
Acceleration (0-100 km/h in sec)	9.5^
Emission	Zero Tailpipe Emission
smart drive features	
Smart Regenerative Braking	Multi-Mode Regenerative Braking I 4 Levels (Level 0 - 1 - 2 - 3) 0 - No Regen I 3 - Max Regen
Paddle Shifters to Control Regen Modes	✓
Customizable Single Pedal Drive	✓
dimensions	
Length x Width x Height (mm)	3857 x 1742 x 1633
Wheelbase (mm)	2445
Unladen Ground Clearance (mm)	190
Boot space (Litre)	366
steering	
Steering	Electrically Power Assisted
Turning Circle Radius (m)	<5
brakes	
Front, Rear	All - Disc
suspension Front Supremaion	Independent Lower Wishborg, McDherson Strutwith Cail Spring
Front Suspension	Independent, Lower Wishbone, McPherson Strut with Coil Spring
Rear Suspension Absorber	Semi-independent Twist Beam With Coil Spring And Shock wheels & tyres
Size	195/60 R16
Low Rolling Resistance Tires	✓
charging	
	0000
Charging Standard	CCS2
	Yes
Charging Standard	Yes Home, 3.3 kW AC Wall Box, 7.2 kW AC ⁺⁺ Wall Box,
Charging Standard Portable Charging Cable Charging Options	Yes Home, 3.3 kW AC Wall Box, 7.2 kW AC ** Wall Box, DC Fast Charger
Charging Standard Portable Charging Cable	Yes Home, 3.3 kW AC Wall Box, 7.2 kW AC ⁺⁺ Wall Box,
Charging Standard Portable Charging Cable Charging Options Charger Type Included Estimated Regular Charging Time (SOC 10% to 100% from any 15A plug point) Estimated AC Fast Charging Time (SOC 10% to 100% from 7.2 kW AC** Fast Charger)	Yes Home, 3.3 kW AC Wall Box, 7.2 kW AC ⁺⁺ Wall Box, DC Fast Charger 3.3 kW or 7.2 kW AC ⁺⁺ Wall Box
Charging Standard Portable Charging Cable Charging Options Charger Type Included Estimated Regular Charging Time (SOC 10% to 100% from any 15A plug point) Estimated AC Fast Charging Time (SOC 10% to 100% from 7.2 kW AC** Fast Charger) Estimated DC Fast Charging Time (SOC 10% to 80% from 50 kW DC Fast Charger)	Yes Home, 3.3 kW AC Wall Box, 7.2 kW AC++ Wall Box, DC Fast Charger 3.3 kW or 7.2 kW AC++ Wall Box ~ 13.5 ⁴ hr
Charging Standard Portable Charging Cable Charging Options Charger Type Included Estimated Regular Charging Time (SOC 10% to 100% from any 15A plug point) Estimated AC Fast Charging Time (SOC 10% to 100% from 7.2 kW AC** Fast Charger) Estimated DC Fast Charging Time (SOC 10% to 80% from 50 kW DC Fast Charger) warranty	Yes Home, 3.3 kW AC Wall Box, 7.2 kW AC ** Wall Box, DC Fast Charger 3.3 kW or 7.2 kW AC ** Wall Box ~ 13.5 ^A hr ~ 5 ^A hr ~ 56 ^A mins
Charging Standard Portable Charging Cable Charging Options Charger Type Included Estimated Regular Charging Time (SOC 10% to 100% from any 15A plug point) Estimated AC Fast Charging Time (SOC 10% to 100% from 7.2 kW AC** Fast Charger) Estimated DC Fast Charging Time (SOC 10% to 80% from 50 kW DC Fast Charger) warranty Battery Pack and Motor Warranty	Yes Home, 3.3 kW AC Wall Box, 7.2 kW AC ** Wall Box, DC Fast Charger 3.3 kW or 7.2 kW AC ** Wall Box ~ 13.5 ^ hr ~ 5 ^ hr ~ 56 ^ mins 8 Year or 1,60,000 km (whichever is earlier)
Charging Standard Portable Charging Cable Charging Options Charger Type Included Estimated Regular Charging Time (SOC 10% to 100% from any 15A plug point) Estimated AC Fast Charging Time (SOC 10% to 100% from 7.2 kW AC** Fast Charger) Estimated DC Fast Charging Time (SOC 10% to 80% from 50 kW DC Fast Charger) warranty Battery Pack and Motor Warranty Vehicle Warranty	Yes Home, 3.3 kW AC Wall Box, 7.2 kW AC ** Wall Box, DC Fast Charger 3.3 kW or 7.2 kW AC ** Wall Box ~ 13.5 ^A hr ~ 5 ^A hr ~ 56 ^A mins
 Charging Standard Portable Charging Cable Charging Options Charger Type Included Estimated Regular Charging Time (SOC 10% to 100% from any 15A plug point) Estimated AC Fast Charging Time (SOC 10% to 100% from 7.2 kW AC** Fast Charger) Estimated DC Fast Charging Time (SOC 10% to 80% from 50 kW DC Fast Charger) warranty Battery Pack and Motor Warranty Vehicle Warranty driving range 	Yes Home, 3.3 kW AC Wall Box, 7.2 kW AC ** Wall Box, DC Fast Charger 3.3 kW or 7.2 kW AC ** Wall Box ~ 13.5 ^ hr ~ 5 ^ hr ~ 56 ^ mins 8 Year or 1,60,000 km (whichever is earlier)
Charging Standard Portable Charging Cable Charging Options Charger Type Included Estimated Regular Charging Time (SOC 10% to 100% from any 15A plug point) Estimated AC Fast Charging Time (SOC 10% to 100% from 7.2 kW AC++ Fast Charger) Estimated DC Fast Charging Time (SOC 10% to 80% from 50 kW DC Fast Charger) warranty Battery Pack and Motor Warranty Vehicle Warranty driving range Certified Full Charge Range (MIDC Part 1 + Part 2)	Yes Home, 3.3 kW AC Wall Box, 7.2 kW AC ** Wall Box, DC Fast Charger 3.3 kW or 7.2 kW AC ** Wall Box $\sim 13.5^{+}$ hr $\sim 5^{+}$ hr $\sim 56^{+}$ mins 8 Year or 1,60,000 km (whichever is earlier) 3 Year or 1,25,000 km (whichever is earlier) 3 Year or 1,25,000 km (whichever is earlier)
Charging Standard Portable Charging Cable Charging Options Charger Type Included Estimated Regular Charging Time (SOC 10% to 100% from any 15A plug point) Estimated AC Fast Charging Time (SOC 10% to 100% from 7.2 kW AC++ Fast Charger) Estimated DC Fast Charging Time (SOC 10% to 80% from 50 kW DC Fast Charger) warranty DC Fast Charger) warranty Battery Pack and Motor Warranty Vehicle Warranty Vehicle Warranty driving range Certified Full Charge Range (MIDC Part 1 + Part 2) Range (km) C75	Yes Home, 3.3 kW AC Wall Box, 7.2 kW AC ⁺⁺ Wall Box, DC Fast Charger 3.3 kW or 7.2 kW AC ⁺⁺ Wall Box - 13.5 ⁴ hr - 13.5 ⁴ hr - 5 ⁴ hr - 56 ⁴ mins 8 Year or 1,60,000 km (whichever is earlier) 3 Year or 1,25,000 km (whichever is earlier)
Charging Standard Portable Charging Cable Charging Options Charger Type Included Estimated Regular Charging Time (SOC 10% to 100% from any 15A plug point) Estimated AC Fast Charging Time (SOC 10% to 100% from 7.2 kW AC** Fast Charger) Estimated DC Fast Charging Time (SOC 10% to 80% from 50 kW DC Fast Charger) Warranty Battery Pack and Motor Warranty Vehicle Warranty driving range Certified Full Charge Range (MIDC Part 1 + Part 2) Range (km) C75 safety	Yes Home, 3.3 kW AC Wall Box, 7.2 kW AC ** Wall Box, DC Fast Charger 3.3 kW or 7.2 kW AC ** Wall Box - 13.5 ^A hr - 13.5 ^A hr - 56 ^A mins 8 Year or 1,60,000 km (whichever is earlier) 3 Year or 1,25,000 km (whichever is earlier) 3 Year or 1,25,000 km (whichever is earlier)
Charging Standard Portable Charging Cable Charging Options Charger Type Included Estimated Regular Charging Time (SOC 10% to 100% from any 15A plug point) Estimated AC Fast Charging Time (SOC 10% to 100% from 7.2 kW AC++ Fast Charger) Estimated DC Fast Charging Time (SOC 10% to 80% from 50 kW DC Fast Charger) warranty DC Fast Charger) warranty Battery Pack and Motor Warranty Vehicle Warranty Vehicle Warranty driving range Certified Full Charge Range (MIDC Part 1 + Part 2) Range (km) C75	Yes Home, 3.3 kW AC Wall Box, 7.2 kW AC ** Wall Box, DC Fast Charger 3.3 kW or 7.2 kW AC ** Wall Box - 13.5 ^A hr - 13.5 ^A hr - 5 ^A hr - 56 ^A mins 8 Year or 1,60,000 km (whichever is earlier) 3 Year or 1,25,000 km (whichever is earlier)
Charging Standard Portable Charging Cable Charging Options Charger Type Included Estimated Regular Charging Time (SOC 10% to 100% from any 15A plug point) Estimated AC Fast Charging Time (SOC 10% to 100% from 7.2 kW AC** Fast Charger) Estimated DC Fast Charging Time (SOC 10% to 80% from 50 kW DC Fast Charger) Warranty Battery Pack and Motor Warranty Vehicle Warranty Vehicle Warranty driving range Certified Full Charge Range (MIDC Part 1 + Part 2) Range (km) C75 safety BNCAP Rating BNCAP Rating BNCAP Score AOP	Yes Home, 3.3 kW AC Wall Box, 7.2 kW AC ++ Wall Box, DC Fast Charger 3.3 kW or 7.2 kW AC ++ Wall Box - 13.5 ^A hr - 5 ^A hr - 5 ^A hr - 56 ^A mins 8 Year or 1,60,000 km (whichever is earlier) 3 Year or 1,25,000 km (whichever is earlier) 365 [#] 270-290 ⁴
Charging Standard Portable Charging Cable Charging Options Charger Type Included Estimated Regular Charging Time (SOC 10% to 100% from any 15A plug point) Estimated AC Fast Charging Time (SOC 10% to 100% from 7.2 kW AC++ Fast Charger) Estimated DC Fast Charging Time (SOC 10% to 80% from 50 kW DC Fast Charger) Warranty Battery Pack and Motor Warranty Vehicle Warranty Vehicle Warranty driving range Certified Full Charge Range (MIDC Part 1 + Part 2) Range (km) C75 safety BNCAP Rating	Yes Home, 3.3 kW AC Wall Box, 7.2 kW AC ** Wall Box, DC Fast Charger 3.3 kW or 7.2 kW AC ** Wall Box ~ 13.5 ^ hr ~ 13.5 ^ hr ~ 5 ^ hr ~ 56 ^ mins 8 Year or 1,60,000 km (whichever is earlier) 3 Year or 1,25,000 km (whichever is earlier) 3 Year or 1,25,000 km (whichever is earlier) 3 65 [#] 270-290' 5 Star

multiple colour choices to pick from



empowered

(dual tone)

empowered oxide







daytona grey



fearless red

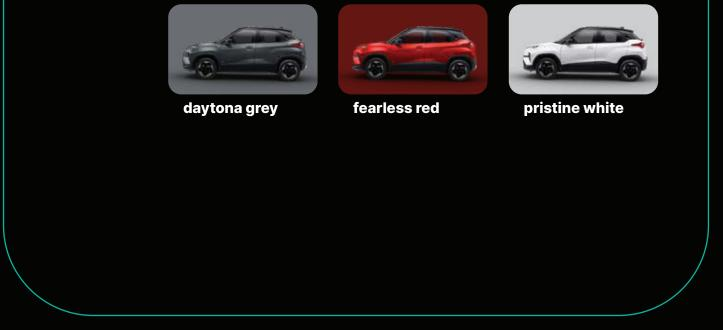


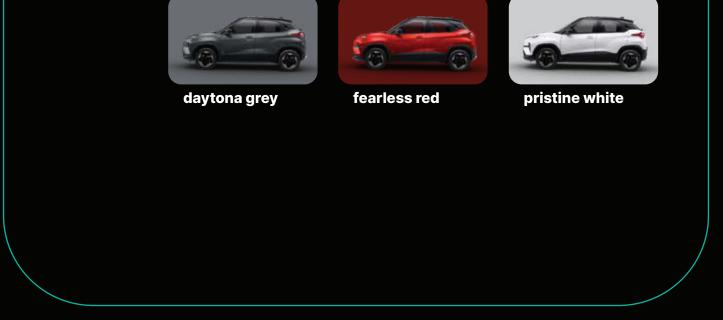
pristine white

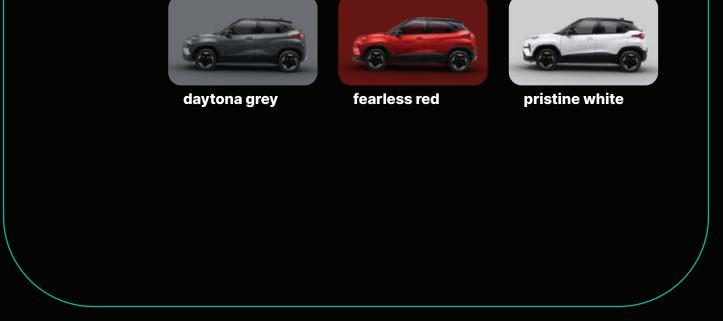
adventure

(single tone or dual tone depending on persona









adventure s LR

- > LED Projector Headlamps
- Sequential Front Side Indicators
- > Welcome & Goodbye Sequence
- > Cruise Control
- > Push Button Start/Stop (PEPS)
- > Electric Adjustable ORVM
- Front LED Fog Lamps with Cornering Function
- > Follow Me Home Headlights
- > Jeweled Control Knob (LR Only)
- Electronic Parking Brake with Autohold (LR Only)
- Multi Drive Modes
 (City/Sport/Eco) (LR Only)
- > Hill Descent Control (LR Only)
- > All 4 Disc Brakes (LR Only)
- > Hill Hold Control (LR Only)
- > R16 Hyperstyle Steel Wheel (LR Only)
- > Option of 7.2 kW AC⁺⁺ Fast Charger (LR Only)
- > Electric Sunroof
- > Auto Headlamps
- > Rain Sensing Wipers
- > Dual Tone Roof

empowered

empowered +s LR

- > 360° Surround View Camera System
- > Blind Spot View Monitor
- > Arcade.ev App Suite[~]
- > Leatherette Seats
- > Front Ventilated Seats
- > Wireless Smartphone Charger
- > 26.03 cm Digital Cockpit
- Navigation in Cockpit Driver View Maps
- Multiple Voice Assistants ("Hev Tata", Alexa, Siri, Google Assistant)
- > Voice Assisted Electric Sunroof
- Mood Lights
- > Frunk¹

Images and illustrations are indicative and for information purpose only. All features/specifications are not available in all variants and may vary for different variants. Features/specifications are subject to change without prior information. Please consult an authorized Tata Motors dealer for the latest information on features/specifications before deciding to place an order. Colours may not match actual colours due to printing limitations.⁴Under test ambient conditions.'As per internal testing data, under test ambient temperature conditions'ARAI Certified Urban + Extra Urban (MIDC Part 1 + Part 2) under standard testing conditions, actual performance figures may vary depending on various conditions including driving pattern, etc.'Estimated real world range as per Internal reference.^{##}Customers will be able to utilize ZConnect services for one year from the date of activation. Post completion of one year, customers can subscribe ZConnect by paying subscription fees.''Smart watch is not part of vehicle accessories. ^{###}Available in select cities. 'Linked with active ZConnect login. 'Offered as dealer fitment on select persona only. ''Limited stocks of ACFC variants. Please check dealer stock before booking Terms and conditions apply.